NC STATE

Poole College of Management

Career Center

Summer 2024 Internship Report

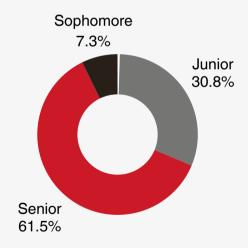
OVERVIEW

At the beginning of the Fall 2024 semester, we surveyed over 1,598 Poole College of Management undergraduate students and asked them to tell us about their summer internship experiences.

STUDENT ACADEMIC MAJOR

Accounting	8.62%
Business Administration	85.26%
Economics	6.12%

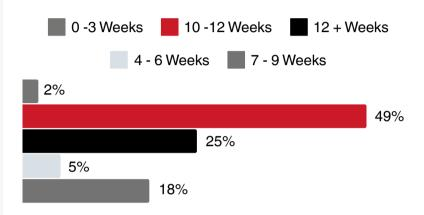
BREAKDOWN BY CLASS



RESOURCE TO FIND POSITION

Networking	40%
LinkedIn	26%
ePACK	10%
PCOM Career Fair	9%
Other (alternate job boards, etc.)	6%
Faculty/Staff referral	3%
NCSU Career Fair	3%
PCOM Supply Chain Career Fair	2%

LENGTH OF INTERNSHIP

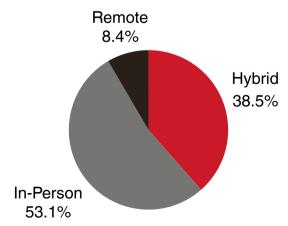


FACTS

- 90.70% of internships were paid
- *Average compensation was \$20.32hr (USD)
- Students worked an average of 33.82 hours per week
- On average, students interviewed 3.19 times prior to accepting their internship.

(*of those who reported)

INTERNSHIP STYLE



Think and Do